



An artful approach to every opening

The | muséof | Line















Whether your project is about constructing sleek, structured spaces or creating bright, playful environments, Mus@o art-inspired designer levers carry your vision throughout the facility.

Backed by coordinating commercial grade
Corbin Russwin door hardware, MusØo opens up an expansive world of possibilities for design excellence.



ART Unifying Performance



The Museofi Line is ideal for commercial projects such as offices, campuses, museums and hotels as well as large residential projects such as condominium complexes.

Designed for use with a full complement of Corbin Russwin commercial door hardware, Muséo levers coordinate seamlessly with our exit devices, tubular locks, mortise locks and electronic access control hardware, so specification is simple and unified.













TUBULAR LOCKS FOR:

- Hotel guest rooms
- High-end apartments
- Condominiums
- Office buildings

MORTISE LOCKS FOR:


- Healthcare buildings
- School & university applications
- Government facilities

EXIT DEVICES FOR:

- Conference rooms
- Theaters
- All egress doors

ACCESS CONTROL FOR:

- Corporate office space
- Healthcare facilities
- K-12 schools
- Colleges and universities
- Any door that requires electronic access control



Corbin 72°
Russwin 22°
ASSA ABLOY



INSPIRE Roseless Trim









FEATURES:

- Compatible with TL3700 tubular locks, ML2000 mortise locks and electronic access control locks
- 18 architectural finishes available including MicroShieldfi antimicrobial coating
- Ceco Door and Curries hollow metal doors can be expertly prepared for Inspire[™] trim

BENEFITS:

- Lever and trim fade into the door for a subtle, refined look
- Variety of decorative levers offered to complement your design
- One lever on all openings creates a consistent theme throughout your building



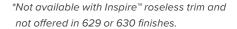


Georgia

Timeless elegance in forms inspired by the natural world.












Salvador

Dreamlike beauty manifested in solid, familiar forms.







106

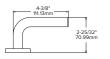




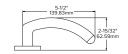




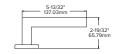
108



109



110





Lever returns within 1/2" (13mm) of door face





Lever returns within 1/2" (13mm) of door face




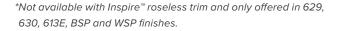


Piet

Striking levers with sleek, clean lines.





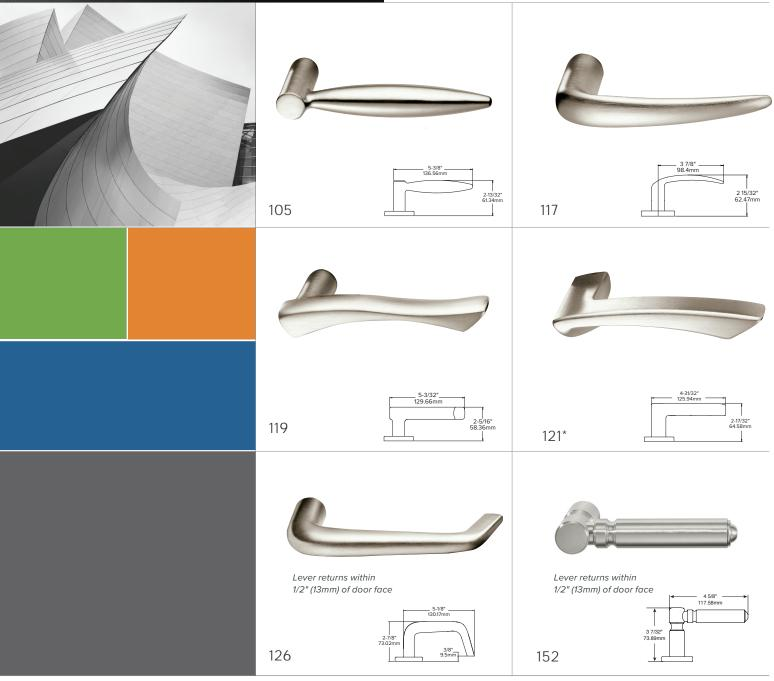






Jackson

Intuitive shapes, moving with the energetic rhythm of modern life.





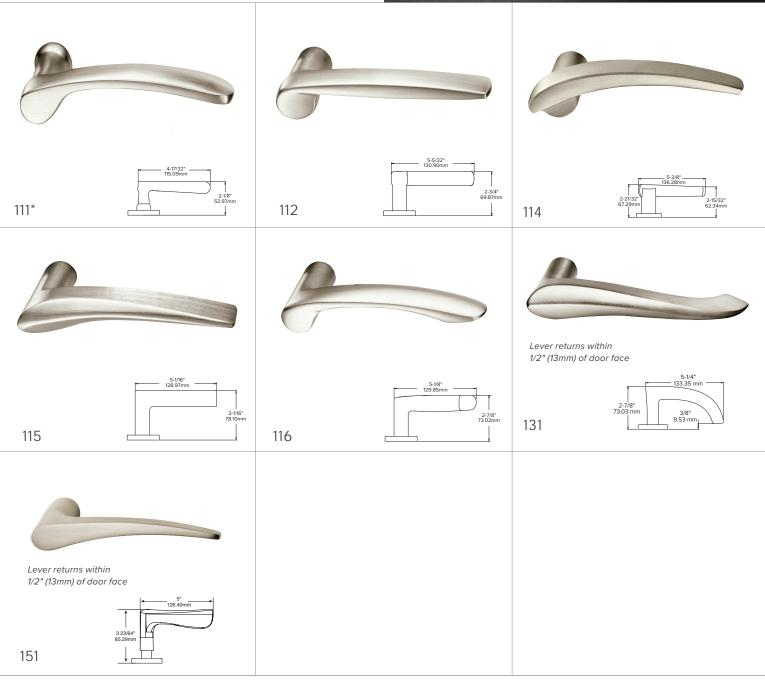
*Not available with Inspire™ roseless trim.

The Jackson Collection is not offered in 629 or 630 finishes.

Marc

Fluid lyricism expressed through whimsical lines and dynamic contours.





*Not available with Inspire™ roseless trim.

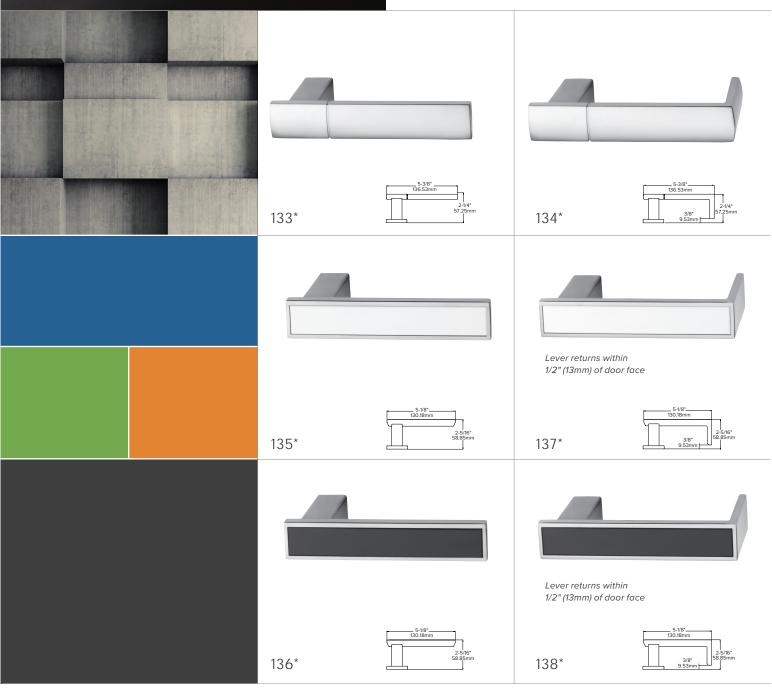
The Marc Collection is not offered in 629 or 630 finishes.





Josef

Tribute to the square with beautifully simple, but dramatic forms.



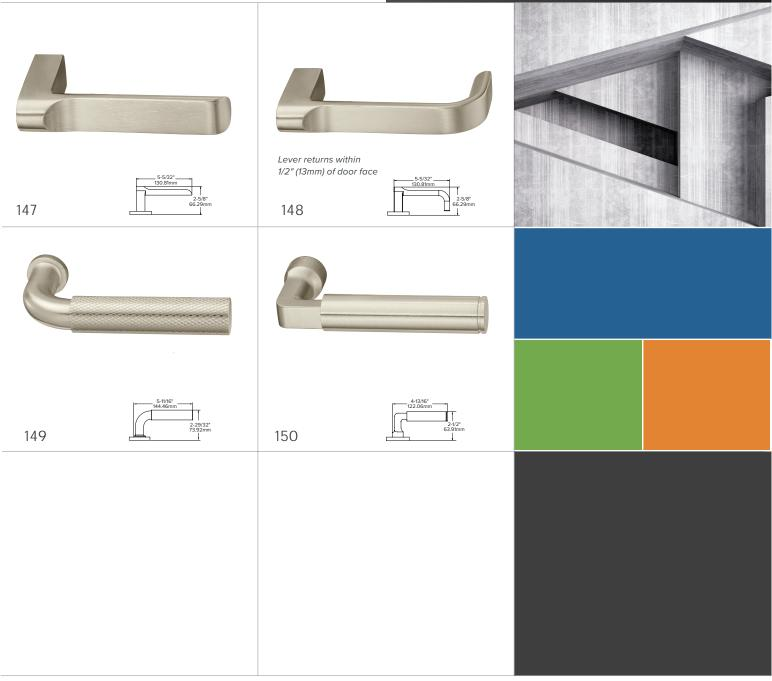


*Not available with Inspire™ roseless trim and 135-136 contain polycarbonate inserts and are not offered with MicroShield® antimicrobial coating.

Laszlo

Fine art meets function through crafted lines and flowing curves.



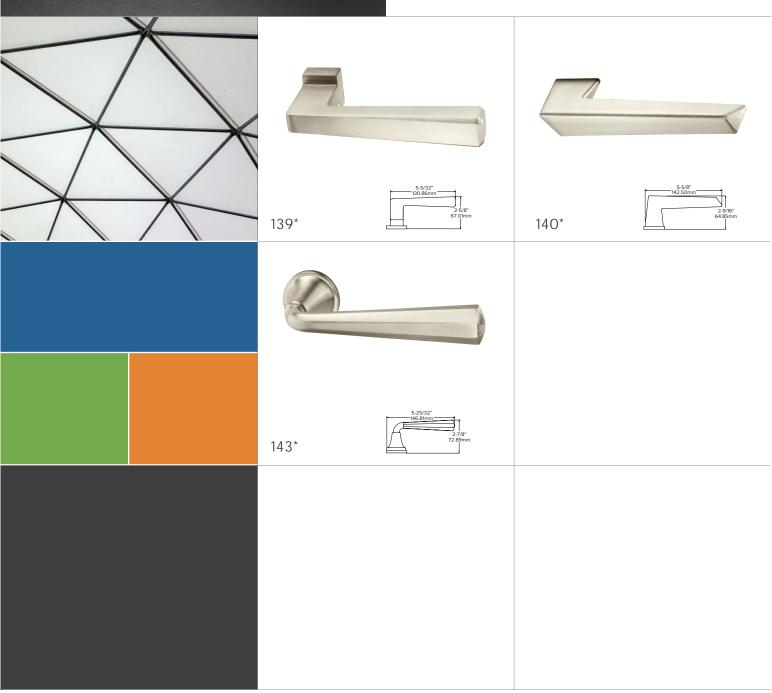






Georges

Structural pieces that evoke an emotional response with sophisticated design.










Muséo Trim

TL3700 Tubular Lock Roses



ML2000 Mortise Lock Roses





Inspire™ Roseless Trim



Compatible with: TL3700 tubular locks, ML2000 mortise locks and Access 600™ RNE1 mortise access control locks

ML2000 Mortise Lock Thumbturns





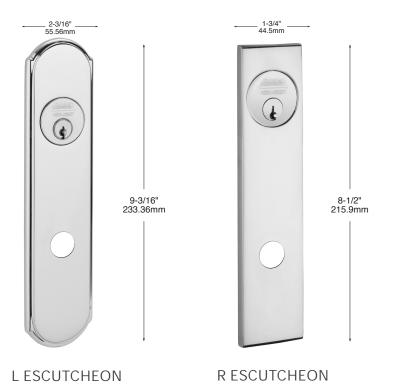
MT2



1-1/2" 38mm dia

NOTE: Thumbturn back plate will match shape of rose chosen (i.e. round or square)

ML2000 Mortise Lock Escutcheons







Muséo Finishes



605 Bright brass, clear coated



606 Satin brass, clear coated



611 Bright bronze, clear coated




612 Satin bronze, clear coated



613 Dark oxidized satin bronze, oil rubbed



613E Dark oxidized satin bronze, equivalent



613L Dark oxidized satin bronze, clear coated



722 Black oxidized bronze, oil rubbed



618 Bright nickel, clear coated







619 Satin nickel, clear coated



625 Bright chrome plated

MicroShieldfi

As part of their promise to provide innovative solutions to their customers, certain ASSA ABLOY Group brands of er the MicroShieldfi technology, a silver-based antimicrobial coating designed to inhibit the growth of bacteria.

MicroShieldfi is a registered trademark of ASSA ABLOY Access and Egress Hardware Group, Inc.

Mus@o trim is available in many architectural finishes including MicroShieldfi antimicrobial coating.

NOTE: Select lever styles not offered in stainless steel finishes (629/630). Contact factory for availability.



626 Satin chrome plated



629 Bright stainless steel



630 Satin stainless steel



BSP - Black Suede Powder Coat



WSP - White Suede Powder Coat



Sophisticated Elegance

Black Suede (BSP) is a permanent matte finish that conveys sophisticated elegance. Tested to ANSI/BHMA A156.18 standards, BSP delivers a "suede-like" feel.

Durable and cost effective, this finish is available through several ASSA ABLOY Group brands





ASSA ABLOY

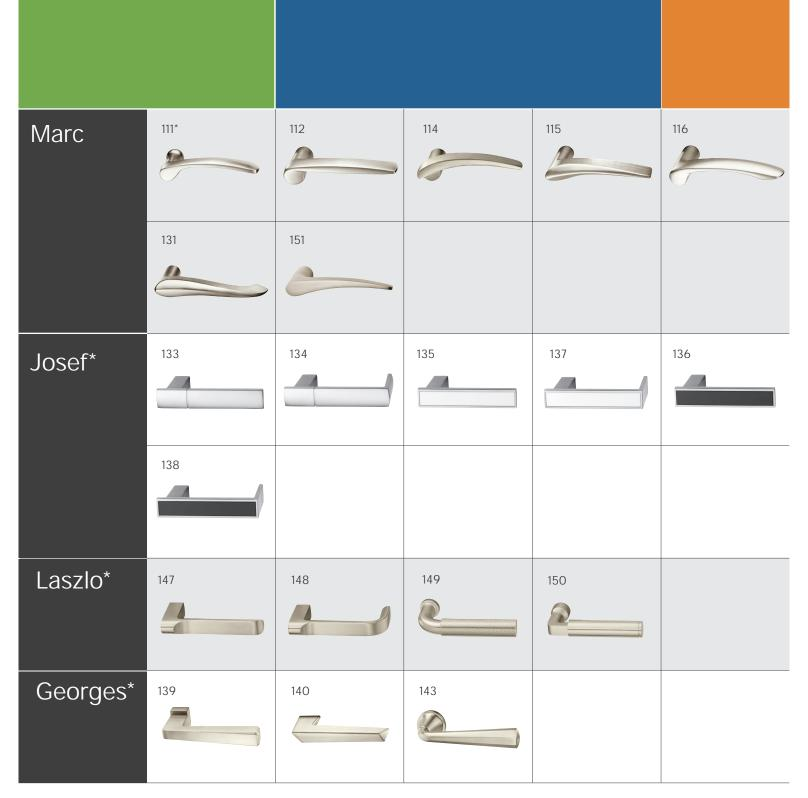
The Muséo® Line

VISIT SETECTOL COLDITII USSWITL COTT					
Georgia	102	103	104*	124	125
Ö					
Salvador	106	107	108	109	110
	123	128			
Piet*	21G	21L	21M	21S	23M
	25M	27M			
Jackson	105	117	119	121*	126
	152				





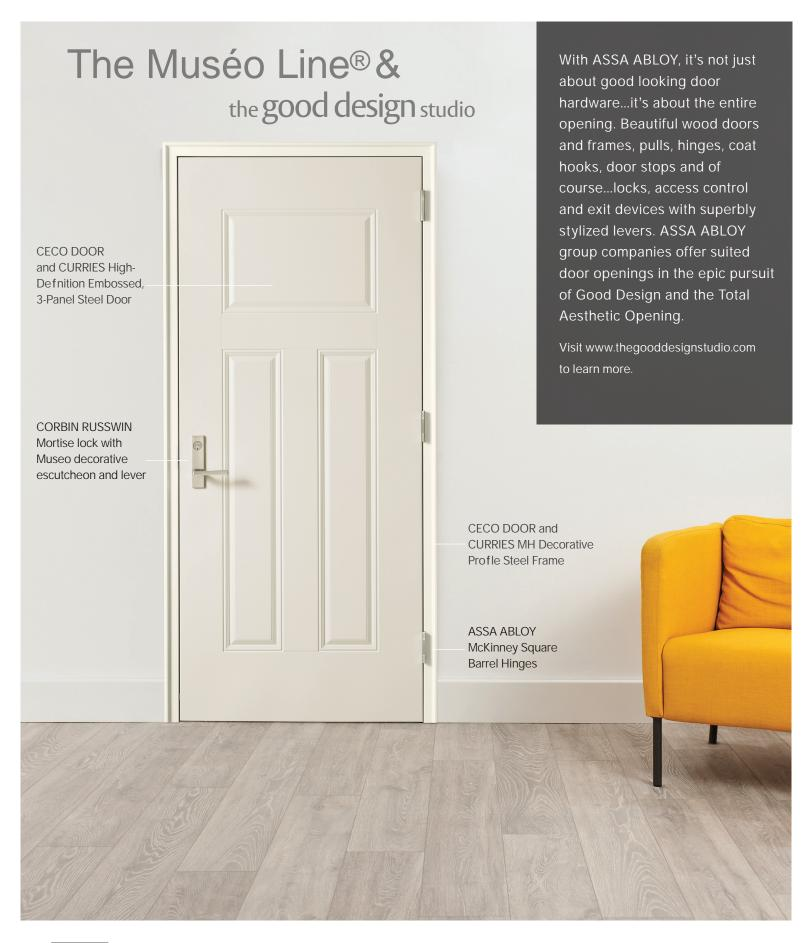




^{*} Not available with Inspire™ roseless trim 140 and 143 not available with privacy function on Tubular Locks (TL3720 and TL3720A).









ARCHITECTURAL DOOR ACCESSORIES™
Markar | McKinney | Pemko | Rockwood

the good design studio One of many collections of ered through ASSA ABLOY Group brands and showcased at The Good Design Studio.



The ASSA ABLOY Group is the global leader in access solutions. Every day, we help billions of people experience a more open world.

ASSA ABLOY Opening Solutions leads the development within door openings and products for access solutions in homes, businesses and institutions. Our offering includes doors, frames, door and window hardware, mechanical and smart locks, access control and service.





Corbin Russwin, Inc. 225 Episcopal Road Berlin, CT 06037-4004 corbinrusswin.com corbinrusswinmuseo.com Phone 800 543 3658 Fax 800 447 6714 ASSA ABLOY Opening Solutions Door Security Solutions Canada 160 Four Valley Drive Vaughan, ON L4K 4T9 www.assaabloydss.ca Phone 1 800 461 3007

Corbin Russwin and Mus@o^{fl} are registered trademarks of Corbin Russwin, Inc., an ASSA ABLOY Group company. These materials are protected under US copyright laws. Other products' brand names may be trademarks or registered trademarks of their respective owners and are mentioned for reference purposes only. All contents current at time of publication. Corbin Russwin, Inc., an ASSA ABLOY Group company reserves the right to change availability of any item in this catalog, its design, construction, and/or its materials. Copyright ' 2009-2024, ASSA ABLOY Access and Egress Hardware Group, Inc. All rights reserved. Reproduction in whole or in part without the express written permission of ASSA ABLOY Access and Egress Hardware Group, Inc. is prohibited.