

## **CBT LSCS 120-347V**

BACK-LIT TROFFER

DATE:	LOCATION:
TYPE:	PROJECT:
111 2.	TROSECT.
CATALOG #:	

#### tradeSELECT<sup>\*</sup>

#### **FEATURES**

- Switchable Lumen technology: 4400/3300/2750 lumens (2x2) 5500/4400/3300 lumens (2x4)
- Switchable CCT technology: 3500/4000/5000K
- · 2x2 and 2x4 sizes
- 0-10V 1% Dim to Off driver (standard) provides superior dimming capabilities
- IC rated
- Back-lit design and frosted lens provides smooth, even illumination across the face of the luminaire
- All CBT LSCS Generation B fixtures are priced as single fixtures and must be ordered as single fixtures. Standard packaging is a master carton containing four individually boxed fixtures















#### SERVICE PROGRAMS





Typical Dimensions and Weights								
	CBT22 (2x2)	CBT24 (2x4)						
Length	23.7"/ 603 mm	23.7"/ 603 mm						
Width	23.7"/ 603 mm	47.8" / 1213 mm						
Height	2.0" / 50 mm	2.0" / 50 mm						
Weight*	4.92lbs / 2.23kg	9.37lbs / 4.25kg						

### SPECIFICATIONS

#### CONSTRUCTION

- · Aluminum lens frame has a matte white finish
- Luminaire housing is die formed code-gauge steel
- Low profile design is ideal for shallow plenum applications

#### OPTICS

- Acrylic micro-optics over each LED provide edge to edge illumination without pixelation or bright spots
- Frosted acrylic textured lens provides smooth surface brightness

#### INSTALLATION

- Integral T-bar clips for secure mounting to 9/16" and 15/16" grid ceiling
- For surface mount applications use surface mount kit accessories
- For plaster or sheet rock installations, use flange kit accessories

#### **ELECTRICAL**

- 60,000 hour LEDs at L90 for reduced maintenance
- Operates at 120–347V. 1V minimum lowend trim recommended when paired with a 0-10V dimmer
- 0–10V 1% Dim to Off driver is standard. See additional info on page 6
- Switchable luminaire default settings at highest lumen output and 3500K

#### PACKAGING

- All CBT LSCS Generation B fixtures are priced as single fixtures and must be ordered as single fixtures. Standard packaging is a master carton containing four individually boxed fixtures. It should be noted in receiving documents that one master carton includes four individually boxed fixtures and should be received as four fixtures
- Ordering example; If a customer orders 21 fixtures they will receive (5) master cartons containing four fixtures and (1) individually boxed fixture.

#### **CERTIFICATIONS**

- All luminaires are built to UL 1598 standards and bear appropriate cULus labels
- Damp location label standard
- Adheres to LM79, LM80, and TM21 industry standards for photometrics and lifetime calculations
- DLC® (DesignLights Consortium Qualified.)
   Please refer to the DLC website for specific product qualifications at www.designlights.org
- UL Sanitation Certified to NSF 2 Food Equipment standard for non-food zones
- Tested in accordance with ISO 14644-1; suitable for ISO Class 4 positive and negative pressure clean rooms

#### WARRANTY

· 5 year warranty

KEY DATA	A		
Lumen Range	2750 - 5700		
Wattage Range	24w - 48w		
Efficacy Range (LPW)	115 -123		
Reported Life (Hours)	L90/60,000		





# CBT LSCS 120-347V BACK-LIT TROFFER

DATE:	LOCATION:
TYPE:	PROJECT:
CATALOG #:	

#### **ORDERING GUIDE**

CATALOG #													
СВТ			_		]_			]-			_		
Model	Size	•		Generation		Select	able		Drive			Volt	age
CBT Back-lit Troffe	22 24	2x2 2x4		<b>B</b> Generation B		LSCS	Lumen Selectable, CCT Selectable		EDD	0-10V Dim to Off <sup>1</sup>		34	120-347V

#### STOCKED OPTIONS

	Catalog	SKU UPC	Master Carton	Description	Setting		Lumens		Watts		LPW		Weight	Carton	DLC	
	No.	310 01 0	UPC	Description	Setting	3500K	4000K	5000K	watts	3500K	4000K	5000K	Weight	QTY	DLC	
			10840141430321	2x2 Back-Lit Troffer; 4400/3300/2750 Switciable Lumens; 3500/4000/5000K Switchable CCT 80 CRI; 0-10V 'M' Dim to Off; 120-347V	LOW	2750	2850	2800	24	115	119	117		4	S-DMXVQI	
	CBT22- B-LSCS- EDD34	840141430324			MED	3300	3400	3350	28	118	121	120	4.92lbs (2.23kg)			
	LDD34				HIGH	4400	4600	4500	38	116	121	118				
	CBT24- B-LSCS- EDD34	840141430331	10840141430338		2x4 Back-Lit Troffer; 5500/4400/3300	LOW	3300	3450	3400	28	118	123	121			
				Switchable Lumens; <b>3500</b> /4000/5000K Switchable CCT 80 CRI; 0-10V 1% Dim to Off; 120-277V	MED	4400	4600	4500	38	116	121	118	9.37 lb (4.25 kg)	4	S-EJO95G	
					HIGH	5500	5800	5700	48	115	121	119				

Bold indicates default settings

Acc	essories (Order Separately)	Part #	UPC	Notes & Restrictions						
Flar	nge Kits									
	FK14	FK14	078531000745	1x4 Single Flange Kit						
	FK22	FK22	078531000752	2x2 Single Flange Kit						
	FK24	FK24	078531038991	2x4 Single Flange Kit						
Sur	face Mount Kits									
	PSMK14	93302543	662055127905	1x4 Shallow Surface Mount Kit, 63mm						
	PSMK22	93302544	662055127912	2x2 Shallow Surface Mount Kit, 63mm						
	PSMK24	93302545	662055127929	2x4 Shallow Surface Mount Kit, 63mm						
	DSMK14	93313908	840141433134	1x4 Deep Surface Mount Kit, 110mm, for use with ELL14 and EMBB options						
	DSMK22	93313898	840141433219	2x2 Deep Surface Mount Kit, 110mm, for use with ELL14 and EMBB options						
	DSMK24	93313899	840141433226	2x4 Deep Surface Mount Kit, 110mm, for use with ELL14 and EMBB options						
Swi	Switch Cover									
	PSC Switch Cover 50PK	93167456	840141413426	CBP Gen A Selectable Driver Switch Cover						



<sup>1</sup> EDD - Dim to Off Standard. See additional detail on page 6



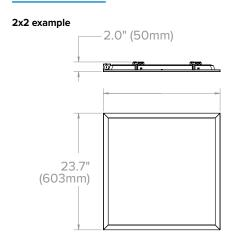
# **CBT LSCS 120-347V**

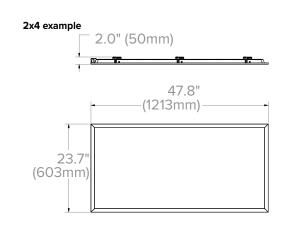
BACK-LIT TROFFER

DATE:	LOCATION:
TYPE:	PROJECT:

CATALOG #:

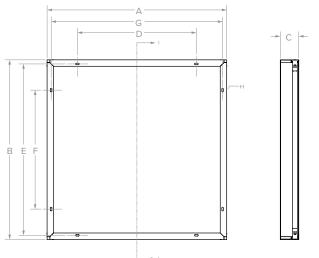
#### **DIMENSIONS**



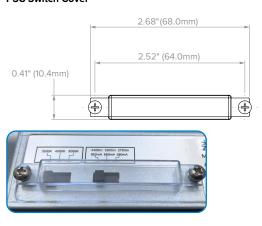


#### **ACCESSORY DIMENSIONS**

#### Surface Mount PSMK Dimensions - 2x2 example see below chart for all size dimensions



#### **PSC Switch Cover**




Product Code	Description	A (in)	B (in)	C (in)	D (in)	E (in)	F (in) Between Holes	G (in)
93302543	PSMK14 1x4 SMK - 63mm	12.32	48.09	2.48	-	46.91	16.0 (3 holes)	11.14
93302544	PSMK22 2x2 SMK - 63mm	24.25	24.25	2.48	16.0	23.06	16.0	23.06
93302545	PSMK24 2x4 SMK - 63mm	24.25	48.09	2.48	16.0	46.91	16.0 (3 holes)	23.06
93313908	DSMK14 1x4 SMK - 110mm	12.35	48.07	4.34	ı	46.91	16.0 (3 holes)	11.14
93313898	DSMK22 2x2 SMK - 110mm	24.27	24.27	4.34	16.0	23.06	16.0	23.06
93313899	DSMK24 2x4 SMK - 110mm	24.27	48.07	4.34	16.0	46.91	16.0 (3 holes)	23.06

#### **ADDITIONAL INFO**

#### **LSCS Switches Default Settings**

Maximum Lumen Output and 3500K CCT







## **CBT LSCS 120-347V**

BACK-LIT TROFFER

DATE:	LOCATION:
TYPE:	PROJECT:
CATALOG #:	

#### 0-10V DIMMER COMPATIBILITY

Fixture operates at 120-277V. 0-10V dimmable driver, down to 1%.

1V minimum low-end trim recommended when paired with a 0-10V dimmer.

List of suitable dimmers based on laboratory testing. Compatibility must be verified by customer before install. Columbia cannot guarantee dimmer compatibility

• NX Lighting Controls RSD710

· LUTRON DVTV

• Synergy® ISD BC120/277

• NX Lighting Controls PSD710

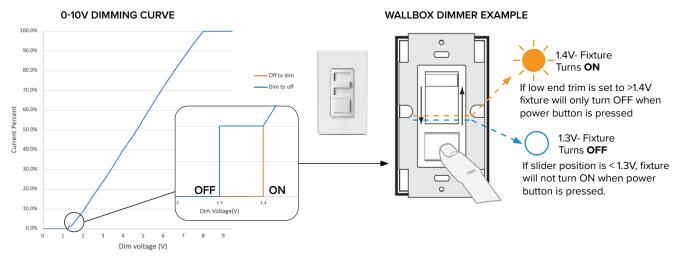
LUTRON NTSTV-DV

• Enerlites® 51300L

• Lutron® Diva DVST

• Eaton® DF10P-C1

#### ADDITIONAL DIMMING INFORMATION: DIMMING CURVE



#### DIM TO DARK FUNCTION

Dimmer Low End Trim Settings	ON/OFF	Dimmer Control Range			
> 1.4V	ON/OFF Toggle p	Full output to Low End Trim Setting			
1.3V to 1.4V	ON Adjust dimmer control above 1.4V + Set power control to ON	<b>OFF</b> Set power control to OFF	Full output to Low End Trim Setting		
<1.3V	ON Adjust dimmer control above 1.4V + Set power control to ON	OFF Set power control to OFF or Adjust dimmer below 1.3V level	Full output to OFF		

