



### **ARTFUL ILLUMINATION FROM WAC**

Live your life in color and transform your outdoor space with Colorscaping by WAC.

This patent-pending smart lighting, power and control system is designed and engineered to illuminate your landscape. Create bold, personalized lighting experiences with tunable white light to complement your garden and architecture, or select from an endless amount of custom colors for holiday displays, entertainment and special events.

Colorscaping is easy to install, simple to add to existing systems and easily controlled by the WAC App.



#### INFINITE FLEXIBILITY

Using only two-wire conventional landscape wiring, all fixtures can be individually controlled to change both brightness and color.

### CONNECT VIA APP

The MyWAC app lets you choose custom colors and create scenes, zones and groups via Wi-Fi or wired ethernet. Schedule your luminaires according to dates/times, special events and dynamic patterns such as sunrise and sunset.

#### FULL COLOR SPECTRUM TECHNOLOGY


From subtle tones to bold, vivid hues, pure white light from warm 2700K to cool 6500K and millions of colors, you can create just the right mood for each outdoor setting with only the touch of a button.

### LEGACY PROOF

Connect your existing landscape fixtures to the Colorscaping transformer to make them smart. Control and automate legacy lighting circuits as a single group in the MyWAC app. They can be added to schedules or managed by the app or other supported control systems with brightness control over dimmable fixtures



2



### **TUNABLE WHITE**

### **FULL COLOR SPECTRUM TECHNOLOGY**

Colorscaping features advanced RGBWW technology, which uses both warm white and cool white LEDs to offer a wider range of color temperature options (2700K- 6500K), providing greater control over the ambiance of an outdoor space for different occasions, seasons or moods.

Colorscaping not only provides unlimited color to your outdoor space, but, most importantly, allows you to select the best white light to dramatically illuminate trees, shrubbery, walls, patios, water features and other landscape elements to create a stunning and dynamic outdoor environment.

When you're the artist, color temperatures can be blended around the property to create maximum impact.

### **TECHNIQUES TO ILLUMINATE YOUR LANDSCAPE**

### WITH COLORSCAPING

- Tune white light to make evergreen trees greener and Japanese maples redder
- · Position luminaires in tall trees to cast a moonlighting effect on the ground and watch shadows change with the wind
- For outdoor entertaining and nighttime activities, use warm white light to deliver an inviting vibe and relaxing atmosphere
- For safety, security, or simply a stunning look, use cooler color temperatures to increase the visibility of your outdoor space
- Create five or more different scenes in one evening, especially during the holiday seasons
- Spotlight distinctive vegetation in unique colors to complement foliage changes
- Make a white house "whiter" by lighting it to stand out against other homes
- Schedule beautiful sunrise and sunset scenes to enhance the warmth and beauty of your home





# INNOVATIVE TRANSFORMER CONTROL PANEL



### **EASY FIXTURE DISCOVERY**

Our innovative and smart transformer allows you to quickly install and test control of luminaires. Cycle through the presets of tunable whites and primary colors.

Offered with 150-watt and 300-watt capacities, the smart transformer enables robust wiring, as well as surge protection against power surges and voltage spikes.

The transformer eliminates any confusion in the field with a proprietary discovery process—identifying each fixture and location so the luminaires can be added, changed, and/or paired with the appropriate transformer with the push of a button.

We provide multiple methods to control Colorscaping using Wi-Fi, wired ethernet or DMX.

Operate each of the Colorscaping luminaires independently, or as a part of a group or your favorite scene.

**TECHNOLOGY** 

#### INDIVIDUAL CONTROL

Operate each of the Colorscaping luminaires independently, or as a part of a group or your favorite scene. User presets allow you to change your lighting scheme on the fly.

#### SCHEDULE

Be flexible. Keep it simple with a 7-day weekly calendar or be different each day with a 365-day calendar that also adjusts for daylight saving time.

#### COMMISSION

Commission your lighting scenes with our exclusive MyWAC app. Use it to easily adjust color and intensity from anywhere in the world.

#### INTEGRATION

Our DMX controller integrates with popular control systems through DMX512-A for changing color and color temperature adjustment, plus On/Off/Dim functions. Higher-level integrations will be made available as these systems update, and new functions will be made available through future over-the-air updates.









# WALLSTATION SCENE DIMMING WALLSTATION

Featuring four pre-configured scenes button, a dedicated off button, and dimming capability, the wall station enables essential lighting control for an area. The wall station is fully customizable via the MyWAC app.

Model Finish Input L W H Description

Easy installation and a simple way to control lighting. The sleek, aesthetic designs are suitable for all interior locations. Multi-scene selection, Up and Down

LED-WCT-WT White 120-230VAC 45%" 23%" 15%" brightness dimming control, dedicated On/Off button. Suitable for standard single NEMA wall box. Setup and configuration via MyWAC app, no physical adjustment needed. Wi-Fi communication is required.

### Smart Magnetic Transformer - PATENT PENDING

Stainless Steel, 15VAC output, IP65 rated, UL 1838 listed See transformer spec sheet for details and its accessories

8150CS-TRN-SS	8300CS-TRN-SS
150W Max	300W Max
Ordering Chart	







## **ACCENT**

- Adjustable beam angle from 20° 60°
- Fixtures can be individually controlled in addition to grouping, scheduling and automations
- Full white light tunability from 2700K to 6500K
- Fixtures can generate an endless number of colors



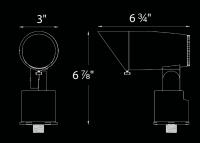
Ord	ering	Chart

15V	Fixture Finish Options:		
5811-CS	BZ	Black on Aluminum Bronze on Aluminum Bronze on Brass	

Example: **5811-CSBZ** 

Input	Power	Brightness		Beam Angle	CRI	Rated Life
15VAC	15W / 16VA	White Red Green Blue	570lm 185lm 385lm 90lm	20° - 60°	85	50,000 hours

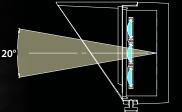
Colorscaping Smart Transformer is required

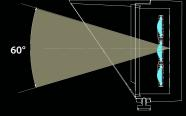


#### Accessories

6" Long Shroud	Accent Snoot	Mounting Stake	Surface Mount Flange/Stake	Guardian Mount	Gutter Mount Bracket
5010-LSHR-BK 5010-LSHR-BZ 5010-LSHR-BBR	5010-SNOOT-BK 5010-SNOOT-BZ 5010-SNOOT-BBR	9000-ST9-BZ	5000-SCP-BK 5000-SCP-BZ 5000-SCP-BBR	9000-SP9-BZ	5000-GM-BK 5000-GM-BZ

9" Mounting stake, detachable shroud, 6' lead wire and direct burial gel filled wire nuts included





nction Box	
000-TCP-BK	50

5000-X04-BZ,BK,BBR 5000-LCO-BK 5000-X08-BZ,BK,BBR 5000-X12-BZ,BK,BBR 5000-X18-BZ,BK,BBR 5000-X24-BZ,BK,BBR

See Accessories page for more detail

Rod L-Coupler



COLORSCAPING







### **GRAND ACCENT**

- Adjustable beam angle from 20° 70°
- Fixtures can be individually controlled in addition to grouping, scheduling and automations
- Full white light tunability from 2700K to 6500K
- Fixtures can generate an endless number of colors

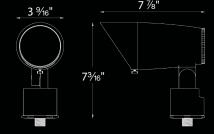


ro	erina	Chart
	cinig	Cilait

15V	Fixture Finish Options:		
5812-CS	BZ	Black on Aluminum Bronze on Aluminum Bronze on Brass	

Example: **5812-CSBZ** 

Input	Power	Brightness		Beam Angle	CRI	Rated Life
15VAC	24W / 25VA	White Red Green Blue	1120lm 375lm 735lm 170lm	20° - 70°	85	50,000 hours

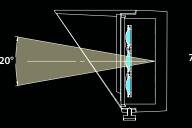


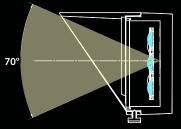
Colorscaping Smart Transformer is required

### Accessories

5" Long Shroud	Grand Accent Snoot	Mounting Stake	Surface Mount Flange/Stake	Guardian Mount	Gutter Mount Bracket
5211-LSHR-BK 5211-LSHR-BZ	5211-SNOOT-BK 5211-SNOOT-BZ	9000-ST9-BZ	5000-SCP-BK 5000-SCP-BZ	9000-SP9-BZ	5000-GM-BK 5000-GM-BZ
5211-LSHR-BBR	5211-SNOOT-BBR		5000-SCP-BBR		

 $9" Mounting \, stake, \, detachable \, shroud, \, 6' \, lead \, wire \, and \, direct \, burial \, gel \, filled \, wire \, nuts \, included$ 





Extension Rods Rod L-Coupler

5000-X04-BZ,BK,BBR 5000-LCO-BK 5000-X08-BZ,BK,BBR 5000-LCO-BZ 5000-X12-BZ,BK,BBR 5000-X24-BZ,BK,BBR

See Accessories page for more detail

11



waclighting.com/colorscaping







**PENDING** 

### POWER ACCENT

- Fixed lens beam angles for more power
- Lens angle options: 15°, 25°, 45° and 60° included
- Fixtures can be individually controlled in addition to grouping, scheduling and automations
- Full white light tunability from 2700K to 6500K
- Fixtures can generate an endless number of colors

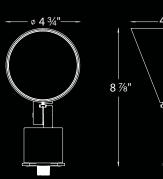


### Ordering Chart

15V	Fixture Finish Options:		
5813-CS	BZ	Black on Aluminum Bronze on Aluminum Bronze on Brass	

Example: 5813-CSBZ

nput	Power	Brightness		Beam Angle	CRI	Rated Life
5VAC	14W / 15VA	White Red Green Blue	1125lm 700lm 1160lm 170lm	15°, 25°, 45°, 60°	85	50,000 hours



13

ĸсс	ቀናና	or	ıeς

modified golding	Surface Mount Flange/Stake	Guardian Mount	Gutter Mount Bracket	Tree Mount Junction Box	Extension Rods	Rod L-Coupler
9000-ST9-BZ	5000-SCP-BK 5000-SCP-BZ 5000-SCP-BBR	9000-SP9-BZ			5000-X04-BZ,BK,BBR 5000-X08-BZ,BK,BBR 5000-X12-BZ,BK,BBR 5000-X18-BZ,BK,BBR 5000-X24-BZ,BK,BBR	5000-LCO-BK 5000-LCO-BZ

Colorscaping Smart Transformer is required

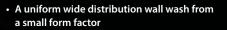
9" Mounting stake, detachable shroud, 6' lead wire and direct burial gel filled wire nuts included See Accessories page for more detail







### WALL WASH



- Fixtures can be individually controlled in addition to grouping, scheduling and automations
- Full white light tunability from 2700K to 6500K
- Fixtures can generate an endless number of colors

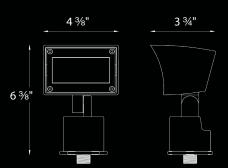


		hart

15V	Fixture Finish Options:				
5821-CS	BZ	Black on Aluminum Bronze on Aluminum Bronze on Brass			

Example: **5821-CSBZ** 

Input	Power	Brightness		Beam Angle	CRI	Rated Life
15VAC	16W / 24.5VA	White Red Green Blue	1015lm 360lm 680lm 140lm	50° x 80°	85	50,000 hours
			Col	lorscaping Smart	Transfo	ormer is required



#### Accessories

Mounting Stake	Surface Mount Flange/Stake	Guardian Mount	Gutter Mount Bracket
9000-ST9-BZ 9000-ST14-BZ	5000-SCP-BK 5000-SCP-BZ 5000-SCP-BBR	9000-SP9-BZ	5000-GM-BK 5000-GM-BZ

 $9^{\prime\prime}$  Mounting stake,  $6^{\prime}$  lead wire and direct burial gel filled wire nuts included

Tree Mount Junction Box	Extension Rods	Rod L-Coupler
5000-TCP-BK 5000-TCP-BZ	5000-X04-BZ,BK,BBR 5000-X08-BZ,BK,BBR 5000-X12-BZ,BK,BBR 5000-X18-BZ,BK,BBR 5000-X24-BZ,BK,BBR	5000-LCO-BK 5000-LCO-BZ

See Accessories page for more detail



COLORSCAPING

waclighting.com/colorscaping



15







## **IN-GROUND**

- Adjustable beam angle from 20° 70°
- Directional aim with +/- 20° Tilt
- Fixtures can be individually controlled in addition to grouping, scheduling and automations
- Full white light tunability from 2700K to 6500K
- Fixtures can generate an endless number of colors



Ordering Chart

15V

Fixture Finish Options:

5831-CS

Bronze on Aluminum Bronze on Brass

Example: 5831-CSBZ

Input	Power	Brightness		Beam Angle	CRI	Rated Life
15VAC	23W / 24VA	White Red Green Blue	1020lm 330lm 720lm 175lm	20° - 70°	85	50,000 hours

Colorscaping Smart Transformer is required

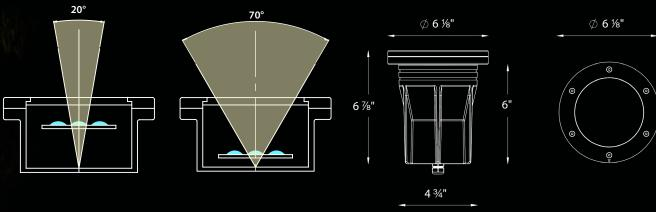
### Accessories

Rock Guard Concrete Pour Kit

5830-GRD-BZ 5830-GRD-BBR

5830-PIP-PVC

See Accessories page for more detail











### TIKI

- Sturdy center mount design works well in applications where area illumination is desired
- Fixtures can be individually controlled in addition to grouping, scheduling and automations
- Full white light tunability from 2700K to 6500K
- Fixtures can generate an endless number of colors

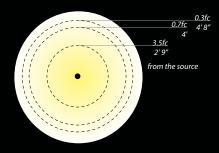
### Ordering Chart

151	rixture rinish Options:				
6841-CS	BZ	Black on Aluminum Bronze on Aluminum Bronze on Brass			

Example: **6841-CSBZ** 

Input	Power	Brightness		CRI	Rated Life
15VAC	12W / 18.5VA	White Red Green Blue	675lm 230lm 450lm 100lm	85	50,000 hours

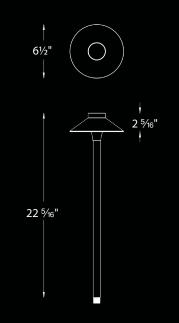
Colorscaping Smart Transformer is required




### Accessories

9" Mounting Stake	14" Mounting Stake	Surface Mount Flange/Stake	Guardian Mount
9000-ST9-BZ	9000-ST14-BZ	5000-SCP-BK 5000-SCP-BZ 5000-SCP-BBR	9000-SP9-BZ

9" Mounting stake, detachable shroud, 6' lead wire and direct burial gel filled wire nuts included See Accessories page for more detail











### LEDGE

- Sleek linear design blends seamlessly into pathways while providing soft, even illumination
- Fixtures can be individually controlled in addition to grouping, scheduling and automations
- Full white light tunability from 2700K to 6500K
- Fixtures can generate an endless number of colors

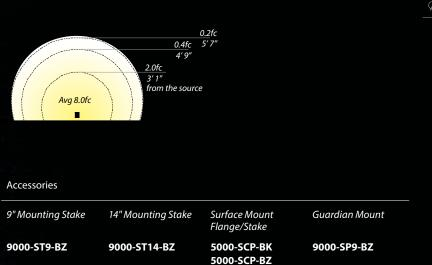
### Ordering Chart

.5.	i steare i misir optionsi			
6881-CS		Black on Aluminum Bronze on Aluminum		

Example: 6881-CSBZ

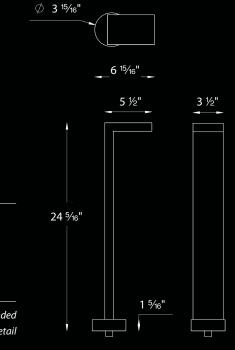
Input	Power	Brightness		CRI	Rated Life
15VAC	7W / 10VA	White Red Green Blue	230lm 80lm 150lm 30lm	85	50,000 hours

Colorscaping Smart Transformer is required



5000-SCP-BBR

14" Mounting stake, detachable shroud, 6' lead wire and direct burial gel filled wire nuts included See Accessories page for more detail











## BALANCE

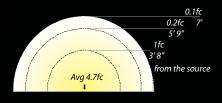
- Sleek linear design blends seamlessly into pathways while providing soft, even illumination
- Fixtures can be individually controlled in addition to grouping, scheduling and automations
- Full white light tunability from 2700K to 6500K
- Fixtures can generate an endless number of colors

### Ordering Chart

15V	Fixtur	Fixture Finish Options:				
6861-CS	BK BZ	Black on Aluminum Bronze on Aluminum				
		Evample: 6061 CCD7				

Input	Power	Brightness		CRI	Rated Life
15VAC	7W / 10VA	White Red Green Blue	310lm 110lm 205lm 45lm	85	50,000 hours

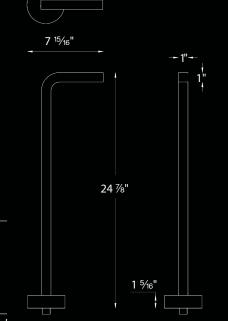
Colorscaping Smart Transformer is required



Αc	cess	sori	es


9" Mounting Stake	14" Mounting Stake	Surface Mount Flange/Stake	Guardian Mount
9000-ST9-BZ	9000-ST14-BZ	5000-SCP-BK 5000-SCP-BZ 5000-SCP-BBR	9000-SP9-BZ

9" Mounting stake, detachable shroud, 6' lead wire and direct burial gel filled wire nuts included See Accessories page for more detail



3 15/16"









### CYLINDER WALL MOUNT

UP AND DOWN LIGHT

- Fixtures can be individually controlled in addition to grouping, scheduling and automations
- Select up light, down light or both via MyWAC app
- Full white light tunability from 2700K to 6500K
- Fixtures can generate an endless number of colors

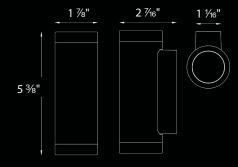


Ordering Chart					
15V	Fixture Finish Options:				
	ВК	Black on Aluminum			
3911-CS	BZ	Bronze on Aluminum			
		Mile ika ana Alemanina man			

Example: 3911-CSBZ



Colorscaping Smart Transformer is required 10' lead wire and gel filled wire nuts included



CYLINDER WALL MOUNT

COLORSCAPING








## HARDSCAPE

- Quick Release connection at fixture to easily detach from capstone bracket after installation
- Fixtures can be grouped and controlled together
- Fixtures contain discrete warm, and cool white LEDs for full tunability
- Fixtures can generate an endless number of colors



$\sim$		<b>~</b> I .
	lering	( hart

15V	Size	Fixture F	Fixture Finish Options:		
7872-CS 7822-CS	7" 12"	BK BZ BBR	Black on Aluminum Bronze on Aluminum Bronze on Brass		

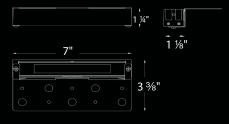
Example: **7872-CSBZ** 

	Input	Power	Brightness		Beam Angle	CRI	Rated Life
7 INCH	15VAC	7W / 10VA	White Red Green Blue	400lm 125lm 270lm 60lm	100°	85	50,000 hours
12 INCH	15VAC	15W / 22VA	White Red Green Blue	825lm 275lm 550lm 120lm	100°	85	50,000 hours

6' lead wire and direct burial gel filled wire nuts included Colorscaping Smart Transformer is required









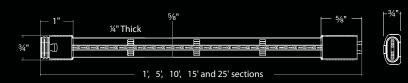




### **PATENT**

### TAPE LIGHT

- Weatherproof resilience for all conditions
- Advanced IP66 rated protective silicone jacket
- Vivid full color spectrum
- Precisely tunable white light for perfect ambiance
- High-Definition vivid white illumination with superior CRI
- Effortless connectivity: plug and play connectors offer easy integration and hassle-free installation
- Comprehensive smart home system compatibility
- Cuttable every 2 inches and sealable with end caps for custom lengths





\*Mobile MyWAC App/Wallstation Control Example: **T24-OD1-01-CC** 

\*\*DMX Control Max Run Tape Length/

**Control Through** 

W W ZAVDC CERTIFIED W W W

15 feet

**25** 25 feet

15

Controller	прис	Output	IF
915CS-CTR-WT	9-15VAC 11W/17VA	24VDC/96W MAX	IP65

A controller is required for the system to work Example: 915CS-CTR-WT

**System Configuration** 

#### Total Length of Lead Wire Between Controller & Tape Colorscaping Transformer & MyWAC App 25ft 6ft 25ft 9ft 25ft 12ft 22ft 18ft 15ft 24ft 12ft 30ft 10ft 40ft 7ft

34 lm/ft

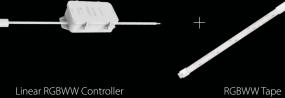
10.4 lm/ft

Green

Blue

Calculation based on 6' lead wire between Power Supply and controller





915CS-CTR-WT

$\Delta c$	ces	cor	δŌ	

MyWAC App Wallstation

T24-OD-IC6-WT	T24-OD-Y-WT	T24-OD-X-WT	T24-OD-EC-WT	T24-OD-CH5-CL	T24-OD-C1-WT	T24-OD-C2-WT	T24-OD-C3-WT
Joiner Cable	Y Connector	X Connector	End Cap	5' Clear Channel	Surface Mounting Clip	Edge Mounting Clip	Underside Mounting Clip

T24-OD-IC12-WT T24-OD-IC72-WT T24-OD-IC120-WT

8150CS-TRN-SS (150W) 8300CS-TRN-SS (300W)

See Accessories page for more detail



### **ACCESSORIES**

30

### MOUNTING + GLARE CONTROL

9" Mounting Stake	G	9000-ST9-BZ	Bronze	Durable PC stake	
14" Mounting Stake	4	9000-ST14-BZ	Bronze	Durable PC stake	
Surface Mount Flange/Stake		5000-SCP-BK 5000-SCP-BZ 5000-SCP-BBR	Black on Aluminum Bronze on Aluminum Bronze on Brass	Includes three 7 inch threaded stainless steel stabilizing pins for ground mounting or surface mounts with four screws or over a junction box	
Guardian Mount	M	9000-SP9-BZ	Stainless Steel	Heavy duty stainless steel spike to position fixture	
Grand Accent Snoot		5211-SNOOT-BK 5211-SNOOT-BZ 5211-SNOOT-BBR	Black on Aluminum Bronze on Aluminum Bronze on Brass	Shields lamp and reduces glare	
Accent Snoot		5010-SNOOT-BK 5010-SNOOT-BZ 5010-SNOOT-BBR	Black on Aluminum Bronze on Aluminum Bronze on Brass	Shields lamp and reduces glare	
6" Long Shroud		5010-LSHR-BK 5010-LSHR-BZ 5010-LSHR-BBR	Black on Aluminum Bronze on Aluminum Bronze on Brass	Reduce glare. Ideal for downlighting application.	
5" Long Shroud		5211-LSHR-BK 5211-LSHR-BZ 5211-LSHR-BBR	Black on Aluminum Bronze on Aluminum Bronze on Brass	Reduce glare. Ideal for downlighting application.	
Gutter Mount Bracket		5000-GM-BZ 5000-GM-BK	Stainless Steel	Stainless Steel universal mounting bracket for gutter mounting fixture	
Tree Mount Junction Box	1	5000-TCP-BK 5000-TCP-BZ	Black on Aluminum Bronze on Aluminum	Bronze on Aluminum box with Stainless steel mounting screws. Two 1/2" NPT threaded holes.	
Extension Rods		5000-X04-BZ 4 in 5000-X04-BK 4 in 5000-X08-BZ 8 in 5000-X08-BK 8 in 5000-X08-BBR 8 in 5000-X12-BZ 12 in 5000-X12-BK 12 in 5000-X12-BBR 12 in	5000-X18-BZ 18 in 5000-X18-BK 18 in 5000-X18-BBR 18 in 5000-X24-BZ 24 in 5000-X24-BK 24 in 5000-X24-BBR 24 in	Extends distance between Accent light and Surface Mount Canopy, Stake, or Tree Mount box	
Rod L-Coupler		5000-LCO-BK 5000-LCO-BZ	Black Bronze	Extension rod coupler	
Rock Guard	Wille	5830-GRD-BZ 5830-GRD-BBR	Bronze on Aluminum Bronze on Brass	Protects the fixture face	
Concrete Pour Kit		5830-PIP-PVC	Shown with temporary dense foam cap	For installation in concrete Five 1/2" NPT threaded holes, PVC	

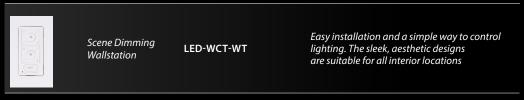
### **TAPE LIGHT**

	5'Clear Channel	T24-OD-CH5-CL	5 feet Includes mounting hardware
100	Invisible Clip	T24-OD-C3-WT	Spring clip secures beneath tape (10pcs)
-	Surface Mounting Clip	T24-OD-C1-WT	For installation on non-flat surfaces where there is no edge contact (10pcs/pack)
	Edge Mounting Clip	T24-OD-C2-WT	For installation on non-flat surfaces, allows for contact on one edge (10 pcs/pack)
	End Cap	T24-OD-EC-WT	Seal cut end with silicone after adding end cap
•	Joiner Cable	T24-OD-IC6-WT T24-OD-IC12-WT T24-OD-IC72-WT T24-OD-IC120-WT	6 inch 1 foot 6 feet 10 feet
$\times$	4 Way "X" Connector	T24-OD-X-WT	
	3 Way "Y" Connector	T24-OD-Y-WT	

### TRANSFORMER




### WALLSTATION



### WARRANTY

Landscape Products, as defined by products offered at www.waclighting.com/landscape, carry a 10 year warranty on low voltage electronics, 5 years on 120V electronics, 5 years on outdoor finishes on aluminum housings, 10 years on outdoor finishes on brass housings, lifetime on stainless steel, under normal use.

Visit waclighting.com/warranty for full warranty information.



31 waclighting.com/colorscaping waclighting.com/colorscaping

### **Headquarters**

Tel: 800.526.2588 Fax: 800.526.5285 44 Harbor Park Dr Port Washington, NY 11050

### **Distribution and Assembly Facilities**

#### **South East**

1600 Distribution Ct Lithia Springs, GA 30122

#### Central

1700 South J Elmer Freeway Suite 100 Cedar Hill, TX 75104

#### West

1750 S Archibald Ave Ontario, CA 91761

Consult our facility to take advantage of our custom capabilities in large quantities.

For up to date product specifications and assistance
please visit waclighting.com
or call
1-800-526-2588



WACLIGHTING.COM/COLORSCAPING



WAC Lighting technology and designs are protected by several patents and patent applications. WAC Lighting will not hesitate to enforce its intellectual property rights through injunctive relief and seek further relief through damages if it has reason to believe its patents are being infringed.

Copyright  $\odot$  2024 WAC Lighting. All rights reserved. This catalog is copyrighted and WAC Lighting will use all measures available to it under the law against anyone who copies or derives from its copyrighted work.

WAC Lighting retains the right to modify the design of its products at any time as part of the company's continuous improvement program. Please refer to our website for the latest product specifications.